SCIENTIFIC REPORTS

OPEN

SUBJECT AREAS: FERROELECTRICS AND MULTIFERROICS METAL-ORGANIC FRAMEWORKS

> Received 11 June 2014

Accepted 25 July 2014

Published 14 August 2014

Correspondence and requests for materials should be addressed to Y.S. (youngsun@iphy. ac.cn)

Cross coupling between electric and magnetic orders in a multiferroic metal-organic framework

Ying Tian¹, Alessandro Stroppa², Yisheng Chai¹, Liqin Yan¹, Shouguo Wang¹, Paolo Barone², Silvia Picozzi² & Young Sun¹

¹Beijing National Laboratory for Condensed Matter Physics, Institute of Physics, Chinese Academy of Sciences, Beijing 100190, China, ²CNR-SPIN, UOS L'Aquila, Italy.

The coexistence of both electric and magnetic orders in some metal-organic frameworks (MOFs) has yielded a new class of multiferroics beyond inorganic materials. However, the coupling between two orders in multiferroic MOFs has not been convincingly verified yet. Here we present clear experimental evidences of cross coupling between electric and magnetic orders in a multiferroic MOF $[(CH_3)_2NH_2]Fe(HCOO)_3$ with a perovskite structure. The dielelectric constant exhibit a hump just at the magnetic ordering temperature T_N . Moreover, both the direct (magnetic field control of dielectric properties) and converse (electric field control of magnetization) magnetoelectric effects have been observed in the multiferroic state. This work opens up new insights on the origin of ferroelectricity in MOFs and highlights their promise as magnetoelectric multiferroics.

The mutual control of dielectric/ferroelectric properties by magnetic fields and magnetism by electric fields, known as the magnetoelectric (ME) coupling effects, has a great potential for many applications¹⁻³. Promising candidate materials allowing the ME effects are multiferroic material in which magnetic and electric orders coexist. While the past decade has seen an extensive search for multiferroic materials in inorganic compounds and composites⁴⁻⁷, organic multiferroics have been rarely found. Only recently, a few examples of coexisting electric and magnetic orders in hybrid organic-inorganic materials such as metal-organic frameworks (MOFs) have been reported⁸⁻¹¹. MOFs are ordered crystalline structures composed of inorganic metal ions and organic linkers¹²⁻¹⁴. They are known to show diverse physical and chemical properties arising from the porous structure as well as the organic-inorganic duality¹⁵⁻²². In particular, the MOFs with the ABX₃ perovskite-like structure are of great interest because the variable A and B components provide plenty of room for adjusting the magnetic and electric properties in a simple crystalline structure. In 2009, Jain *et al.* reported a multiferroic behavior in a family of perovskite MOFs⁸. This finding has stimulated considerable experimental and theoretical efforts to search for new multiferroic materials in MOFs^{9-11,23-30}. However, the cross coupling between magnetic and electric orders in MOFs, an extremely important feature required for applications, has not been verified in previous studies, which has casted doubt on the promise of organic multiferroics.

In this work, we present strong experimental evidences of cross coupling between electric and magnetic orders in an iron-based multiferroic MOF $[(CH_3)_2NH_2]Fe(HCOO)_3$ (Fe-MOF). Both the direct and converse ME effects have been clearly demonstrated in the multiferroic state. These results open up new insights on the origin of muliferroics in perovskite MOFs.

Results

Structural characterization of the Fe-MOF. The multiferroic MOF reported here has a formula of $[(CH_3)_2NH_2]Fe(HCOO)_3$ with a ABX₃ perovskite structure. The top and side views of the crystalline structure of the Fe-MOF are shown in Fig. 1a and 1b, respectively. The metal cations (B = Fe²⁺) linked by the formate groups (X = HCOO⁻) form the BX₃ skeleton, and the dimethylammonium (DMA) cations (A = $[(CH_3)_2NH_2]^+$) occupy the cavities. The amine hydrogen atoms of DMA⁺ shown in Fig. 1c can form hydrogen bonds with the oxygen atoms of the formate groups. We have prepared single-crystal samples of the Fe-MOF by solvothermal condition method. Powder X-ray diffraction (XRD) pattern at room temperature shown in Fig. 1d confirmed the



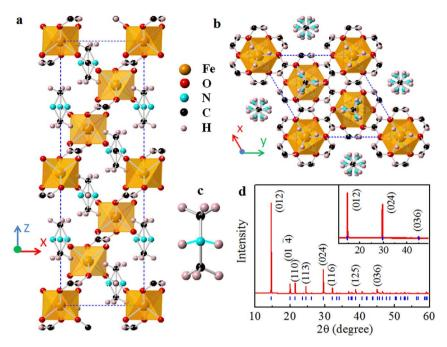


Figure 1 | Structural characterization of $[(CH_3)_2NH_2]Fe(HCOO)_3$. (a) Side and (b) top view of the crystalline structure. (c) The A-group cation (DMA⁺). (d) Powder x-ray diffraction pattern of prepared samples at room temperature. The inset shows the single crystal x-ray diffraction pattern.

structure and phase purity of the synthesized samples. The singlecrystal XRD pattern (the inset of Fig. 1d) suggests that the crystals are naturally grown layer by layer along [012] direction.

Coexistence of electric and magnetic orders in the Fe-MOF. The dielectric constant and dielectric loss along [012] direction of the Fe-MOF as a function of temperature are shown in Fig. 2a and 2b, respectively. A dielectric phase transition, as evidenced by the pronounced peaks in the dielectric constant and loss tangent, is observed at $T_C \sim 164$ K. The strong frequency dependence of the dielectric peaks indicate a relaxor nature of the electric ordering. In order to clarify the nature of this dielectric transition, we have

performed the pyroelectric current measurements. As seen in Fig. 3a, a small pyroelectric peak is observed at the dielectric phase transition temperature. The obtained electric polarization along [012] (Fig. 3b) is ~18 μ C/m², suggesting a weak ferroelectricity below T_C ~ 164 K.

In addition to ferroelectric ordering, this perovskite Fe-MOF also exhibits magnetic orders at low temperature. Fig. 2c shows the magnetization along [012] as a function of temperature measured after a zero-magnetic-field cooling (ZFC) process. Two magnetic transitions can be identified: one at $T_N \sim 19$ K and another around $T_B \sim 10$ K. A careful study has suggested that there is a magnetic phase separation in this perovskite Fe-MOF²¹. Accordingly, the sharp

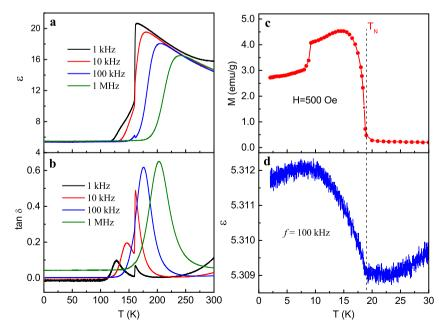


Figure 2 | Coexistence of electric and magnetic orders in the Fe-MOF. (a) The dielectric constant and (b) the dielectric loss as a function of temperature. A dielectric phase transition is observed at $T_C \sim 164$ K. (c) The magnetization as a function of temperature. A magnetic ordering is observed at $T_N \sim 19$ K. (d) The dielectric constant rises up just at T_N indicating a magnetoelectric coupling.

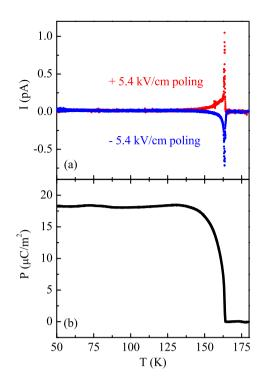


Figure 3 | Weak ferroelectricity in the Fe-MOF. (a) The pyroelectric current as a function of temperature along [012]. The sharp pyroelectric peak signals a ferroelectric transition. (b) The electric polarization along [012] obtained by integrating the pyroelectric current with time as a function of temperature. The value is an average of positive and negative poling.

transition at T_N is due to the onset of a spin canted antiferromagnetic ordering, and the drop of the ZFC magnetization below T_B is due to the blocking of single-ion quantum magnets. As seen in Fig. 2d, just at the magnetic ordering temperature T_N , the dielectric constant rises up. This coincidence between magnetic ordering and dielectric anomaly, as observed in many inorganic magnetoelectric multiferroics, has been generally considered as a strong evidence for ME coupling^{31,32}.

The magnetoelectric effects in the multiferroic state. To further testify the coupling between electric and magnetic orders in the Fe-MOF, we studied the magnetic field dependence of the dielectric constant along [012]. As shown in Fig. 4a and 4b, the dielectric constant is apparently suppressed by external magnetic fields in the multiferroic state below T_N . At 10 K, it decreases linearly with increasing magnetic field. In contrast, at 30 K (i.e., above T_N), the influence of magnetic field is almost negligible. These results prove that the ME effect happens mainly in the magnetically-ordered (multiferroic) state.

After demonstrating the direct ME effect, we then explored the converse ME effect (electric field control of magnetism) in the Fe-MOF. Firstly, we compared the *M*-*T* curves with and without electric-field poling. In these measurements, the sample was cooled from 300 to 2 K in zero magnetic field, and the magnetization was recorded with warming. The electric-field poling was performed as follows: an electric field was applied along [012] at 200 K during the cooling process and removed at 2 K. As shown in Fig. 4c, the magnetization in the multiferroic state is apparently altered by electric-field poling, evidencing the converse ME effect. Secondly, we compared the *M*-*H* isotherms at 5 K with and without electric-field poling. As shown in Fig. 4d, the difference between two isotherms is pronounced, especially in low magnetic fields. These results confirm that the electric field control of magnetization can be realized in this multiferroic Fe-MOF.

Discussion

Our experimental results provide clear evidences for the cross coupling between electric and magnetic orders in the perovskite Fe-MOF. These findings suggest us to reconsider the mechanism of multiferroics in perovskite MOFs. In early viewpoints, the magnetic and electric ordering in multiferroic MOFs were considered to originate separately: the former is simply due to the superexchange interaction through the B-X-B path, and the latter is solely due to the orderdisorder transition of the organic A-groups^{8–10,33–35}. As the magnetic and ferroelectric ordering develops independently at different sites, a

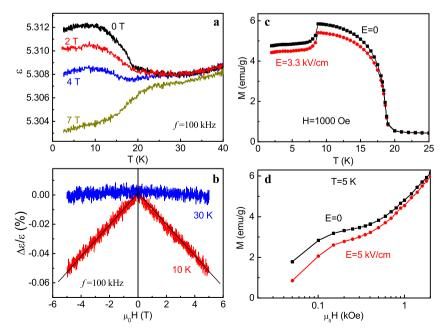
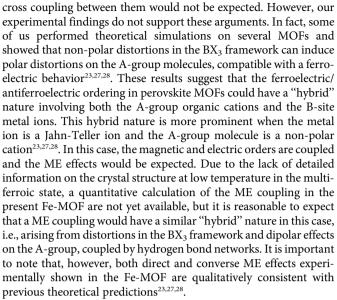


Figure 4 | The magnetoelectric effects in the multiferroic state. (a) The dielectric constant as a function of temperature measured in different magnetic fields. (b) The magnetodielectric ratio as a function of magnetic field at 10 and 30 K.(c) The magnetization as a function of temperature with and without electric-field poling. (d) The M-H curves at 5 K with and without electric-field poling.



In conclusion, we have observed both direct and converse ME effects in the multiferroic state of a perovskite Fe-MOF. These findings verify our theoretical predictions that ferroelectricity in some perovskite MOFs has a "hybrid" nature involving both the A-group organic cations and the B-site magnetic ions. Thus, a cross coupling between electric and magnetic orders becomes possible in multiferroic MOFs. Our work highlights the promise of the perovskite MOFs as a new type of magnetoelectric multiferroics beyond inorganic materials.

Methods

Sample preparation and x-ray diffraction. Hydrothermal method have been used to grow single crystals of [(CH₃)₂NH₂]Fe(HCOO)₃. Firstly the solution containing 5 mmol FeCl₂·4H₂O, equal volume of deionized water and dimethylformamide (DMF) of 65 ml, is put in a 100 ml polytetrafluoroethylene-lined hydrothermal synthesis reactor, heating for 3 days at 140°C. Then the supernatant is removed to a round-bottom flask for crystallization by the method of slow evaporation at room temperature for 5 days. At last, we remove the crystals from the mother liquid, wash them with ethanol for 3 times, and then store them in Ar protective atmosphere. Powder and single-crystal X-ray diffraction measurements were performed at room temperature using a X-ray diffractometer (Rigaku 2000) with Cu $K_{\alpha 1}$ radiation ($\lambda = 1.5406$ Å).

Magnetic and electric measurements. Magnetic properties were measured with a superconducting quantum interference device magnetometer (Quantum Design MPMS). Electric field was applied on the sample by introducing two Cu wires in a standard sample probe. Dielectric constant was measured with a Agilent 4980 LCR meter in a Cryogen-free Superconducting Magnet System (Oxford Instruments, TeslatronPT) with a home-made probe. For the pyroelectric measurements, the sample was poled in a positive or negative electric field of 5.4 kV/cm from 180 to 2 K. After removing the poling electric field and releasing space charges for at least 30 minutes, the pyroelectric current was recorded with warming at a constant rate of 2 k/ min. All the magnetic and electric measurements were performed along the [012] direction of single-crystal samples.

- 1. Fiebig, M. Revival of the magnetoelectric effect. J. Phys. D-Appl. Phys. 38, R123-R152 (2005).
- Eerenstein, W., Mathur, N. D. & Scott, J. F. Multiferroic and magnetoelectric materials. *Nature* 442, 759–765 (2006).
- Wang, K. F., Liu, J. M. & Ren, Z. F. Multiferroicity: the coupling between magnetic and polarization orders. *Adv. Phys.* 58, 321–448 (2009).
- Cheong, S. W. & Mostovoy, M. Multiferroics: a magnetic twist for ferroelectricity. Nat. Mater 6, 13–20 (2007).
- Spaldin, N. A., Cheong, S. W. & Ramesh, R. Multiferroics: past, present, and future. *Phys. Today* 63, 38–43 (2010).
- Sun, Y., Yan, L. Q. & Cong, J. Z. Multiferroics and magnetoelectric effects in charge ordered compounds. *Sci. China-Phys. Mech. Astron.* 56, 222–231 (2013).
- Nan, C. W., Bichurin, M. I., Dong, S. X., Viehland, D. & Srinivasan, G. Multiferroic magnetoelectric composites: historical perspective, status, and future directions. *J. Appl. Phys.* 103, 35 (2008).

- Jain, P. *et al.* Multiferroic behavior associated with an order-disorder hydrogen bonding transition in metal-organic frameworks (MOFs) with the perovskite ABX₃ architecture. J. Am. Chem. Soc. 131, 13625–13627 (2009).
- Rogez, G., Viart, N. & Drillon, M. Multiferroic materials: the attractive approach of metal-organic frameworks (MOFs). *Angew. Chem. Int. Ed. Engl.* 49, 1921–1923 (2010).
- Xu, G. C. *et al.* Coexistence of magnetic and electric orderings in the metalformate frameworks of [NH₄][M(HCOO)₃]. *J. Am. Chem. Soc.* 133, 14948–14951 (2011).
- Canadillas-Delgado, L. *et al.* The role of order-disorder transitions in the quest for molecular multiferroics: structural and magnetic neutron studies of a mixed valence iron(ii)-iron(iii) formate framework. *J. Am. Chem. Soc.* 134, 19772–19781 (2012).
- Yaghi, O. M., Li, G. M. & Li, H. L. Selective binding and removal of guests in a microporous metal-organic framework. *Nature* 378, 703–706 (1995).
- Kitagawa, S., Kitaura, R. & Noro, S. Functional porous coordination polymers. Angew. Chem. Int. Ed. 43, 2334–2375 (2004).
- 14. Cheetham, A. K. & Rao, C. N. R. There's room in the middle. *Science* **318**, 58–59 (2007).
- Jain, P., Dalal, N. S., Toby, B. H., Kroto, H. W. & Cheetham, A. K. Order-disorder antiferroelectric phase transition in a hybrid inorganic-organic framework with the perovskite architecture. J. Am. Chem. Soc. 130, 10450–10451 (2008).
- Weng, D. F., Wang, Z. M. & Gao, S. Framework-structured weak ferromagnets. Chem. Soc. Rev. 40, 3157–3181 (2011).
- Meek, S. T., Greathouse, J. A. & Allendorf, M. D. Metal-organic frameworks: a rapidly growing class of versatile nanoporous materials. *Adv. Mater.* 23, 249–267 (2011).
- Zhang, W. & Xiong, R.-G. Ferroelectric metal–organic frameworks. *Chem. Rev.* 112, 1163–1195 (2012).
- 19. Lorusso, G. *et al*. A dense metal-organic framework for enhanced magnetic refrigeration. *Adv. Mater.* **25**, 4653–4656 (2013).
- Canepa, P., Nijem, N., Chabal, Y. J. & Thonhauser, T. Diffusion of small molecules in metal organic framework materials. *Phys. Rev. Lett.* 110, 5 (2013).
- 21. Tian, Y. *et al*. Quantum tunneling of magnetization in a metal-organic framework. *Phys. Rev. Lett.* **112**, 017202 (2014).
- Zuluaga, S., Canepa, P., Tan, K., Chabal, Y. J. & Thonhauser, T. Study of vander waals bonding and interactions in metal organic framework materials. *J. Phys.: Condes. Matter* 26, 15 (2014).
- Stroppa, A. *et al.* Electric control of magnetization and interplay between orbital ordering and ferroelectricity in a multiferroic metal-organic framework. *Angew. Chem. Int. Ed.* 50, 5847–5850 (2011).
- Fu, D. W. et al. A multiferroic perdeutero metal-organic framework. Angew. Chem. Int. Ed. 50, 11947–11951 (2011).
- Pardo, E. et al. Multiferroics by rational design: implementing ferroelectricity in molecule-based magnets. Angew. Chem. Int. Ed. 51, 8356–8360 (2012).
- 26. Zhang, B., Zhang, Y. & Zhu, D. B. [(C₂H₅)₃NH]₂Cu₂(C₂O₄)₃: a three-dimensional metal-oxalato framework showing structurally related dielectric and magnetic transitions at around 165 k. *Dalton Trans.* 41, 8509–8511 (2012).
- Stroppa, A., Barone, P., Jain, P., Perez-Mato, J. M. & Picozzi, S. Hybrid improper ferroelectricity in a multiferroic and magnetoelectric metal-organic framework. *Adv. Mater.* 25, 2284–2290 (2013).
- Di Sante, D., Stroppa, A., Jain, P. & Picozzi, S. Tuning the ferroelectric polarization in a multiferroic metal-organic framework. *J. Am. Chem. Soc.* 135, 18126–18130 (2013).
- 29. Wang, W. et al. Magnetoelectric coupling in the paramagnetic state of a metalorganic framework. Sci. Rep. 3, 5 (2013).
- Pato-Doldan, B. *et al.* Coexistence of magnetic and electrical order in the new perovskite-like (C₃N₂H₅)[Mn(HCOO)₃] formate. *RSC Adv.* 3, 22404–22411 (2013).
- 31. Kimura, T. *et al.* Magnetic control of ferroelectric polarization. *Nature* **426**, 55–58 (2003).
- Hur, N. *et al.* Electric polarization reversal and memory in a multiferroic material induced by magnetic fields. *Nature* 429, 392–395 (2004).
- 33. Besara, T. et al. Mechanism of the order-disorder phase transition, and glassy behavior in the metal-organic framework [(CH₃)₂NH₂]Zn(HCOO)₃. Proc. Natl. Acad. Sci. U. S. A. 108, 6828–6832 (2011).
- 34. Thomson, R. I., Jain, P., Cheetham, A. K. & Carpenter, M. A. Elastic relaxation behavior, magnetoelastic coupling, and order-disorder processes in multiferroic metal-organic frameworks. *Phys. Rev. B* 86, 214304 (2012).
- Kundys, B. *et al.* Multiferroicity and hydrogen-bond ordering in (C₂H₅NH₃)₂CuCl₄ featuring dominant ferromagnetic interactions. *Phys. Rev. B* 81, 224434 (2010).

Acknowledgments

This work was supported by the National Key Basic Research Program of China under Grant No. 2011CB921801, the Natural Science Foundation of China under Grants Nos. 11227405, 51371193, and the Strategic Priority Research Program of the Chinese Academy of Sciences under Grant No. XDB07030200.



Author contributions

Y.S. and A.S. conceived the project. Y.T. and L.Y. prepared the samples. Y.T., Y.C. and S.W. performed the x-ray diffraction, magnetic, and electric measurements. A.S., P.B. and S.P. contributed theoretical analysis. Y.S., Y.T., A.S. and S.P. wrote the paper and all of the authors commented on the paper.

Additional information

Competing financial interests: The authors declare no competing financial interests.

How to cite this article: Tian, Y. *et al.* Cross coupling between electric and magnetic orders in a multiferroic metal-organic framework. *Sci. Rep.* **4**, 6062; DOI:10.1038/srep06062 (2014).

This work is licensed under a Creative Commons Attribution-NonCommercial-NoDerivs 4.0 International License. The images or other third party material in this article are included in the article's Creative Commons license, unless indicated otherwise in the credit line; if the material is not included under the Creative Commons license, users will need to obtain permission from the license holder in order to reproduce the material. To view a copy of this license, visit http:// creativecommons.org/licenses/by-nc-nd/4.0/